

# **Installation Manual**

Reinforced Fiel Connector Fast compatible for Flat Drop 5mm\*2mm, Round 3mm, Round 5mm

AR-RFC-R-SCAPC-FC

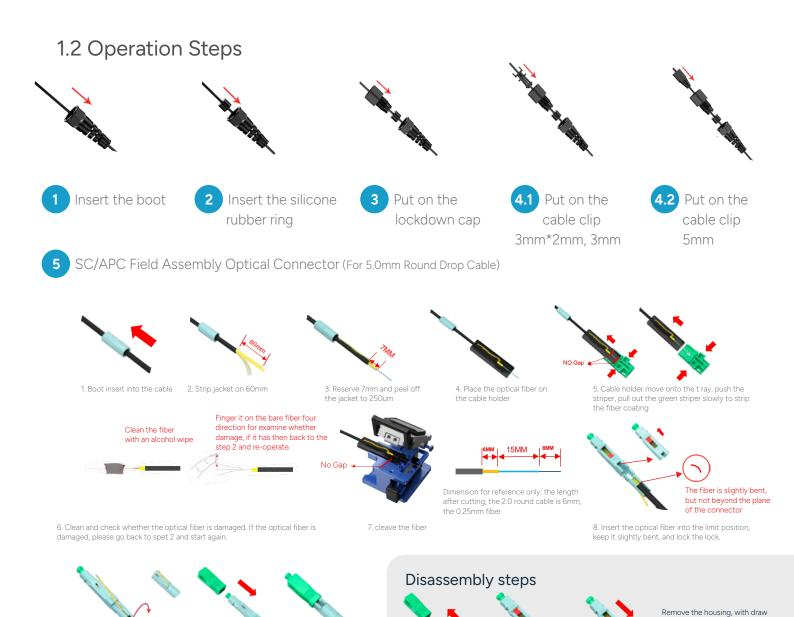




## (1) Installation Manual

#### 1.1 Indications

To use this product correctly, the instructions must be read carefully before use. Please assemble the connector according to these intructions, using the matched tools.




6. Screw on the nut, cut off the excess Kevlar, put on the shell and complete the assembly.

the nut, pull down the lock, and pull out the optical fiber.



## 1 Installation Manual

5 SC/APC Field Assembly Optical Connector (For 2.0x3.0 and Fig.8 mm Flat Drop Cable)





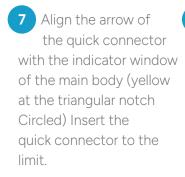
## 1 Installation Manual

### 1.2 Operation Steps



6 Sequence after installation is as shown above







8 Push up the cable clip.



9 Screw tight the lockdown cap



10 Insert the silicone ring into the end of the lockdown cap



11 Tighten the boot, and the assembly is complete.